OPLED FACTORY OVERVIEW


















LED NEON STRIP FOR NEON SIGNS

LED Neon strip is special designed for NEON signs. OPLED supply two kinds of LED Neon strip, They are Integrated injection LED Neon strip and split LED neon strip. It is produced by silicone gel. It is very soft and bendble. it is not easy to be oxidized, and not easy to be cracked under sun lighting. Emitting light is very uniform and without dark area.








Split LED Neon strip





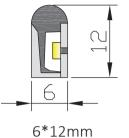







Integrated LED Neon strip 6*12

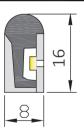




Part No.	OP-NLS6-12				
Size	6*12MM				
Emitting Color	red,yellow,blue,green,white,warm white, pink,ice blue,orange,purple,lemon yellow			RGB	RGB Magic
Working Voltage	DC12V		DC24V	DC12V	DC12V
Power	7.2W/M		9.6W/M	16W/M	19W/M
LED Type:	LED 2835		LED 2835	LED 4040	LED 4040
Min. Cutting length:	25mm	10mm	50mm	27.77MM	27.77MM
LED QTY:	120LEDs/m	100LEDs/m	120LEDs/m	108LEDs/m	108LEDs/m
IP rate:	IP67		IP67	IP67	IP67
Life time:	50000hrs		50000hrs	50000hrs	50000hrs
Working Temperature:	-40°C-60°C		-40°C-60°C	-40°C-60°C	-40°C-60°C

Integrated LED Neon strip 8*16





Part No.	OP-NLS8-16				
Size	8-16MM				
Emitting Color		w,blue,green,white lue,orange,purple,		RGB	
Working Voltage	DC12V		DC24V	DC12V	
Power	7.2W/M		9.6W/M	16W/M	
LED Type:	LED 2835		LED 2835	LED 4040	
Min. Cutting length:	25mm	10mm	50mm	27.77MM	
LED QTY:	120LEDs/m	100LEDs/m	120LEDs/m	108LEDs/m	
IP rate:	IP67		IP67	IP67	
Life time:	50000hrs		50000hrs	50000hrs	
Working Temperature:	-40°C-60°C		-40°C-60°C	-40°C-60°C	







Single Color available

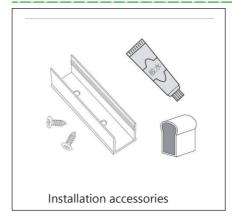
OPLED TECHNOLOGY CO.,LTD

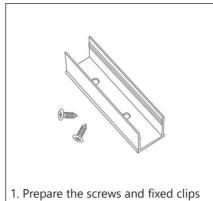
OPLED INDUSTRIAL CO.,LTD

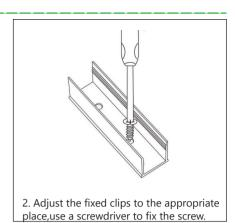
RGB color

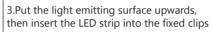
RGB magic color

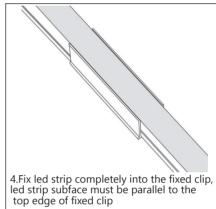
Installation steps







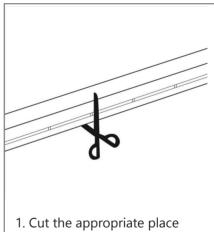


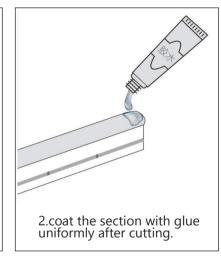


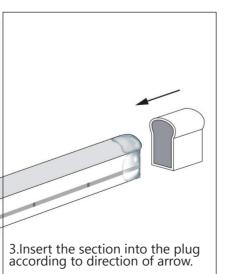
How to cut and seal the end

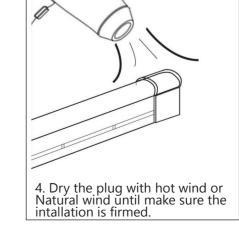


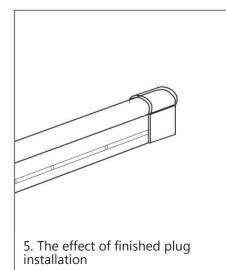












Email:info@opleder.com

Whatsapp/mobile:0086-15889329910

www.opleder.com



Split Silicone Neon strip

LED Strip

Installation accessories Must be prepared while making signs

Split Silicone Neon Strip specific


Part No.	OP-SPN6MM	OP-SPN8MM	OP-SPN12MM		
Size drawing	9.8mm	10mm	12mm		
Color	red,yellow,blue,green,white,warm white,pink,ice blue,orange,purple,lemon yellow				
Length:	50m /roll	50m /roll	50m /roll		
Cuttable	Anywhere, but it should be cutted according to LED strip segment.				

LED flexiible Strip specific

Part No.	OP-SPS7W	OP-SPS6W	OP-SPS15W	OP-SPS10W
Width	6mm	6mm	7mm	7mm
length	10m/roll	10m/roll	5m/roll	5m/roll
Color available	red,yellow,blue,green,white,warm white, pink,ice blue,orange,purple,lemon yellow		RGB	RGB magic
Power	7W/M	6W/M	15W/M	10W/M
Voltage	DC12V	DC12V	DC12V	DC12V
LED QTY/m	108LEDs/m	108LEDs/m	90LEDs/m	90LEDs/m
Cuttable segment	27.78MM	9.26MM	33.33MM	33.33MM
Can match Split	All can be used together with split neon strip OP-SPN6MM,OP-SPN8MM,OP-SPN12MM			



Chuck for Graver machine







Transparent Wire











How to install split Neon strip



1. Carve a groove with a milling cutter



2. Put LED strip into the groove.



3. Using transparent wire to connect the LED strips



4. At the cornors, using vertical knife to cut and then bend to the correct angle, then put into the groove.



5. Using Cap cutter to cut at the end of the neon.



6. Give power on, and test it.